



Planet Audio®

INFORMATION TO THE USER

The Bluetooth® word mark and logos are registered trademarks owned by

Other trademarks and trade names are those of their respective owners.

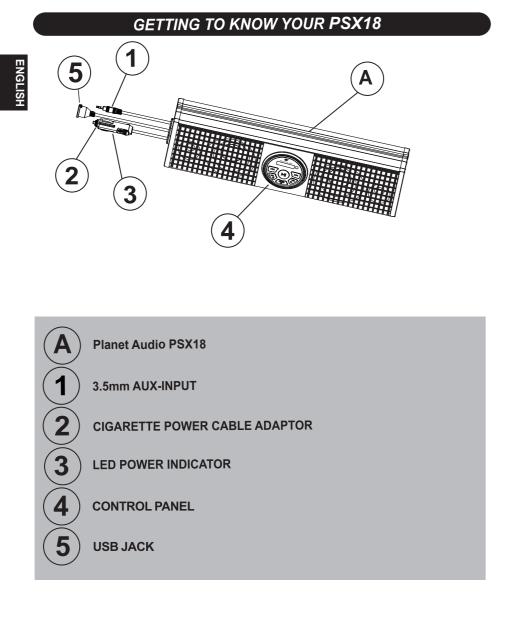
Bluetooth SIG, Inc. and any use of such marks is under license.

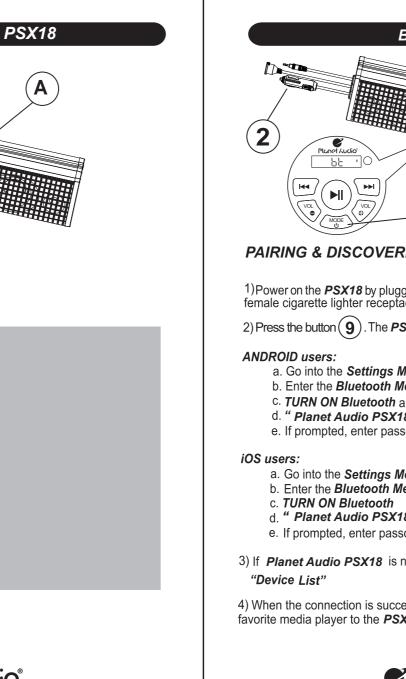
Thank you for purchasing this

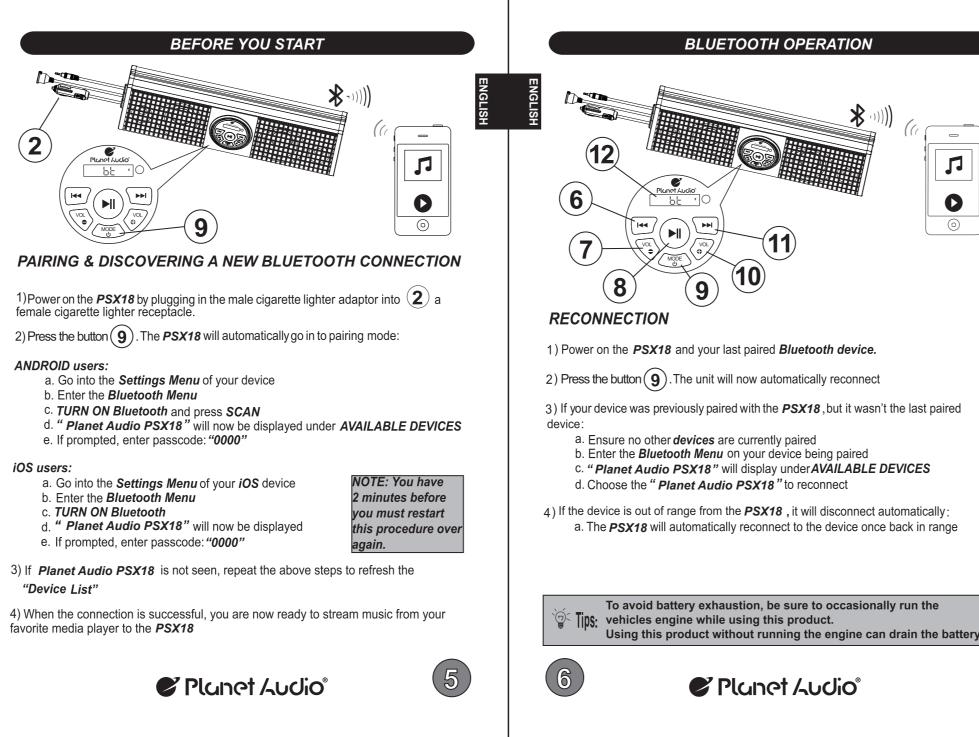
Planet Audio® IMPORTANT SAFETY PRECAUTIONS mobile equipment while driving a motorized vehicle - safe driving and safety consideration of PSX18 All-Terrain Sound System Is strough always be your highest profity. The event you should notice smoke, strange noises or odor from this product, or any other abnormal signs, adiately turn off the power and consult your dealer or the nearest authorized *Planet Audio* Service er. Using this product in this condition may result in permanent damage to the system. Please read through these instructions carefully so you will know how to operate your model properly. your volume control at a low setting, then slowly increase the sound until you can hear it comfortably After you have finished reading the instructions, keep this document in a BE SURE TO OBSERVE THE FOLLOWING GUIDELINES: safe place for future reference. Do not turn up the volume so high that you can't hear what's around you. - Use caution or temporarily discontinue use in potentially hazardous situations. INSTALLATION PRECAUTIONS THIS PACKAGE CONTAINS WARNING - Always consult a professional installer - PSX18 All-Terrain Speaker System • Do not attempt to install or service this product by yourself. Installation or servicing of this product by persons thout professional training and experience in electronic equipment and motorized vehicle accessories may be dangerous and could expose you to the risk of electric shock, injury or other hazards Refer any repairs to a qualified *Planet Audio* Service Center e PSX18 can be powered from a vehicles cigarette lighter / auxiliary power port, or hard wired directly to the through an optional relay / accessory switch wiring directly to the vehicles battery, be sure to disconnect the batteries negative terminal wire before 1- Power Accessory Extension Adaptor any wiring procedures, it is suggested that an optional fuse and fuse holder (not included) with 8 has a weather resistant design, it should not be submerged in or under water under any - Remote control e only the installation parts provided with the PSX18 • Wash with a mild soap or detergent and lukewarm water using a clean sponge or a soft cloth. Rinse well with 1- User Manual clean water. "Don'ts" - Very Important DON'T clean in hot sun or on very hot days. 1- Warranty Card ON'T use abrasive or highly alkaline cleaners on the main body DON'T scrape the main body with razor blades, or other sharp instruments DON'T ever use, gasoline, acetone or carbon tetrachloride

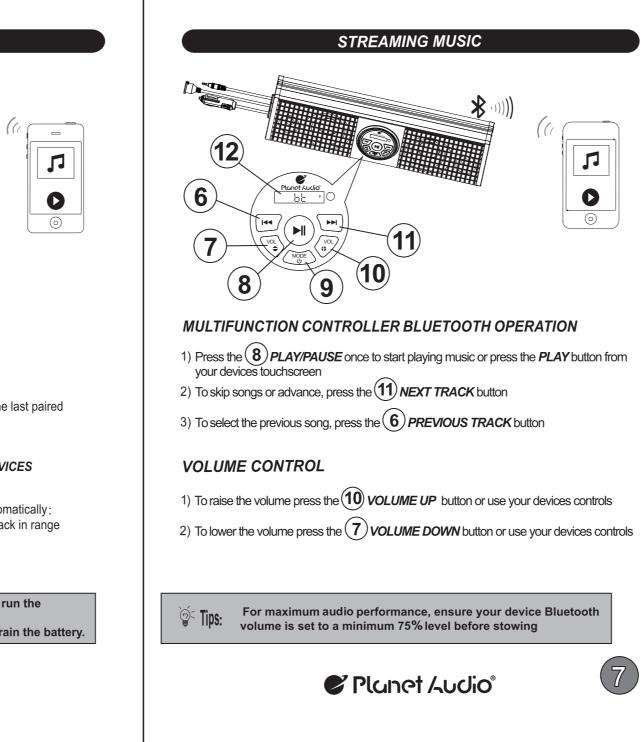
BEFORE YOU START

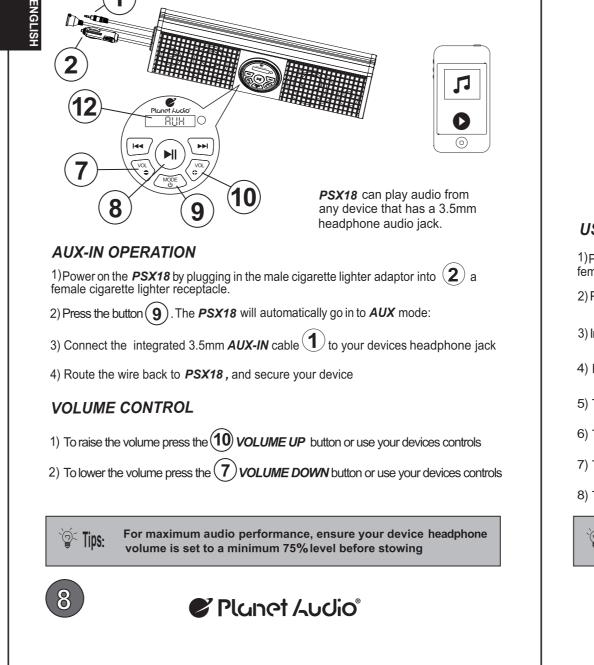
Using other mounting methods may void this warranty

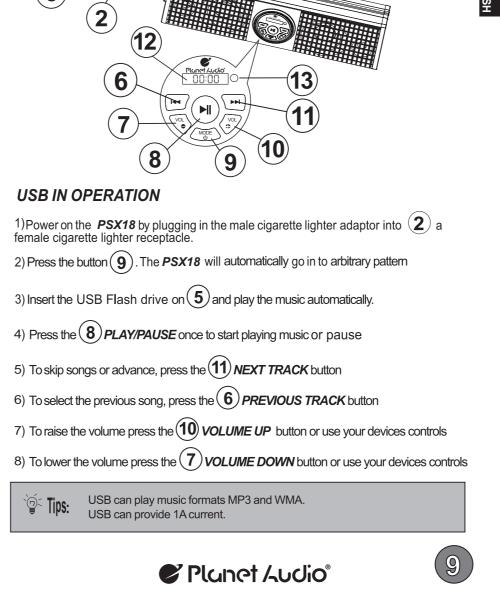


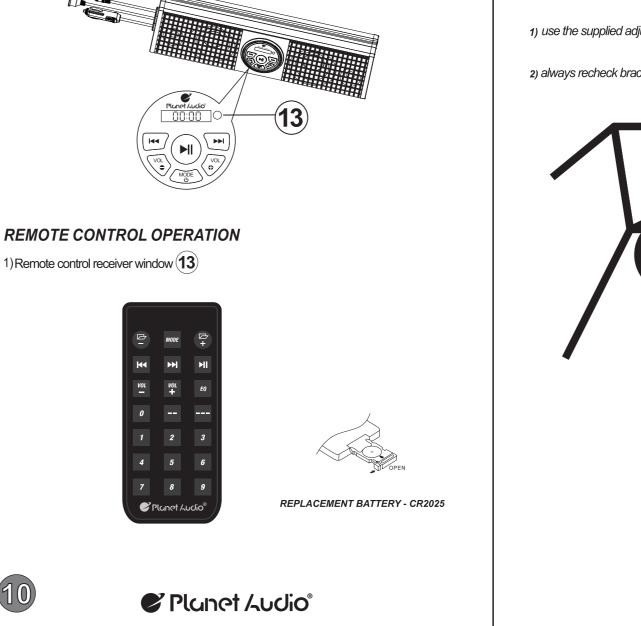















INSTALLATION

